

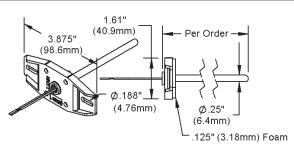
# Duct Mounted Thermistor and RTD Temperature Probe (BA/#-D)

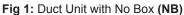
Installation & Operations

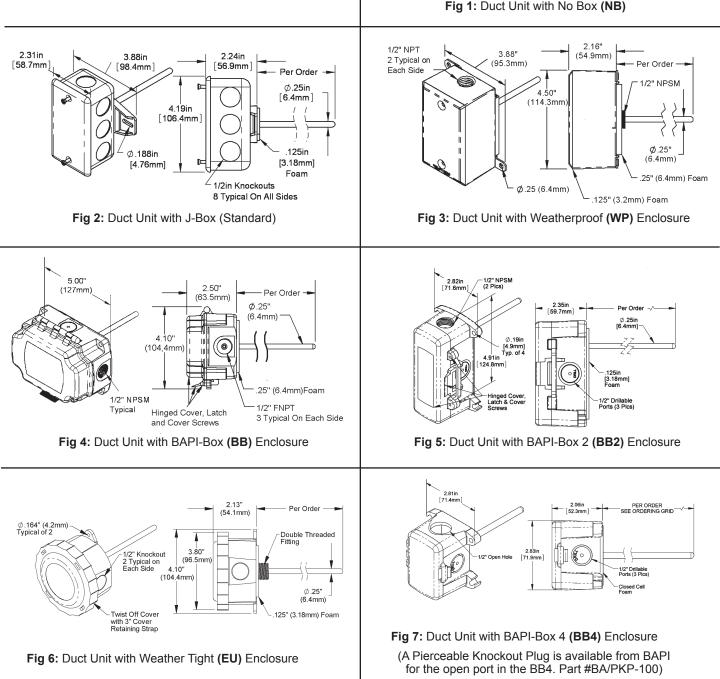
**Overview and Identification** 

The **BA/#-D** is a duct mounted passive resistive sensor. It comes in a variety of probe lengths and optional mounting enclosures shown below.

The BA/#-D can be ordered with all the most common Thermistor's or RTD's used with virtually any BAS system. All thermistor and (385) RTD sensors come with standard accuracy as well as high accuracy models [XP] and [A] options respectively.







Specifications subject to change without notice.

rev 09/26/17



Duct Mounted Thermistor and RTD Temperature Probe (BA/#-D)

Installation & Operations

20787\_INS\_Duct\_Passive\_RTD\_Therm

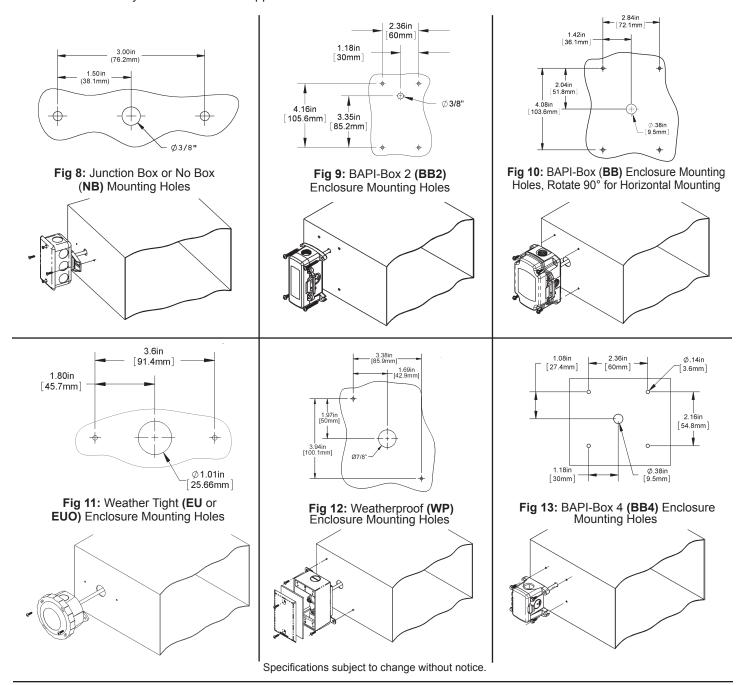
rev. 09/26/17

#### Mounting

- 1. Place the sensor in the middle of the duct away from temperature stratified air, coils or humidifiers to achieve the best temperature reading.
- 2. Drill the probe hole as depicted on this page for the enclosure being used. Insert the probe into the duct.
- 3. Mount the enclosure to the duct using BAPI recommended #8 screws through a minimum of two opposing mounting tabs. Weatherproof (WP) enclosures require assembly of the mounting tabs on opposite corners. A 1/8 inch pilot screw hole in the duct makes mounting easier through the mounting tabs. Use the enclosure tabs to mark the pilot hole locations.
- 4. Snug up the sensors so that the foam backing is depressed to prevent air leakage but do not over-tighten or strip the screw threads.

Note 1: Do not drill into the water tight enclosures (BB, BB2, WP, EU, EUO) which will violate the NEMA and/or IP rating.

**Note 2:** Use caulk or Teflon tape for your conduit entries to maintain the appropriate NEMA or IP rating for your application. **Note 3:** Conduit entry for outdoor or wet applications should be from the bottom of the enclosure.





Duct Mounted Thermistor and RTD Temperature Probe (BA/#-D)

Installation & Operations

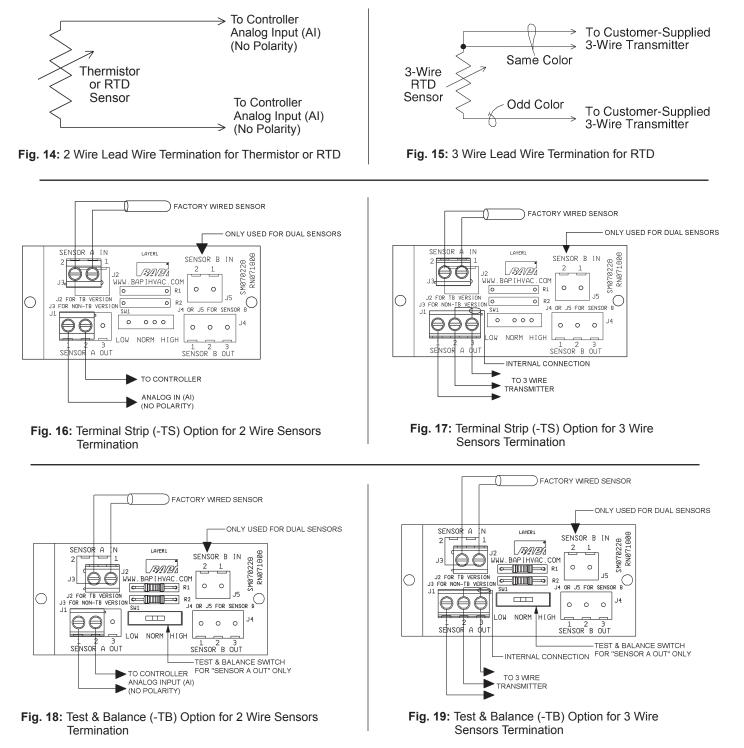
20787\_INS\_Duct\_Passive\_RTD\_Therm

rev. 09/26/17

## Wiring & Termination

BAPI recommends using twisted pair of at least 22AWG and sealant filled connectors for all wire connections. Larger gauge wire may be required for long runs. All wiring must comply with the National Electric Code (NEC) and local codes. Do NOT run this device's wiring in the same conduit as high or low voltage AC power wiring.

BAPI's tests show that inaccurate signal levels are possible when AC power wiring is present in the same conduit as the sensor wires.



Specifications subject to change without notice.



Installation & Operations

rev. 09/26/17

#### Diagnostics

#### Problems:

Controller reports higher or lower than actual temperature

## **Possible Solutions:**

- Confirm the input is set up correctly in the front end software
- Check wiring for proper termination & continuity. (shorted or open)
- Disconnect wires and measure sensor resistance and verify the "Sensor" output is correct.

# Specifications

<b>Sensor</b> Thermistor RTD	Passive NTC, 2 wire PTC, 2 or 3 wire	Enclosure Types: (Part number designator in bold) No Box: -NB, intended for open wiring	
Thermistor Temp. Output Accuracy (Std) Accuracy (High) Stability Heat dissipation Temp. Drift Probe range <b>RTD</b>	< 0.036°F/Year, (<0.02°C/Year)	J-Box: Weatherproof: BAPI-Box: BAPI-Box 2: BAPI-Box 4: Weather Tight: Enclosure Rating No Box: J-Box:	-JB, w/ eight ½" knock-outs -WP, w/ two ½" FNPT entries, (Bell box) -BB, w/ four ½" NPSM & one ½" drill-out -BB2, w/ three ½" NPSM & three ½" drill-outs -BB4, with three ½" drill-outs, one ½" open port -EU, EUO, w/ two ½" knock-outs gs: (Part number designator in bold) -NB, No rating -JB, NEMA 1
Platinum (Pt) Platinum (Pt) Pt Accuracy (Sto Pt Accuracy (Hig	100Ωor 1KΩ @0°C, 385 curve, 1KΩ @0°C, 375 curve d) 0.12% @Ref, or ±0.55°F, (±0.3°C)	Weatherproof: BAPI-Box: BAPI-Box 2: BAPI-Box 4:	- <b>JB</b> , NEMA 1 - <b>WP</b> , NEMA 3R, IP14 - <b>BB</b> , NEMA 4, IP66, UV Rated - <b>BB2</b> , NEMA 4, IP66, UV Rated - <b>BB4</b> , IP10 (IP44 with Knockout Plug in open port)
Pt Stability Pt Self Heating Pt Probe range Nickel (Ni) Ni Probe range <b>Sensitivity</b> Thermistor $1K\Omega RTD (Pt)$ $100\Omega RTD$ Nickel (Ni)	$\pm 0.25^{\circ}$ F, ( $\pm 0.14^{\circ}$ C) 0.4 °C/mW @0°C -40° to 221°F, (-40 to 105°C) 1000Ω @70°F, JCI curve -40° to 221°F (-40 to 105°C) Approximate @ 32°F (0°C) Non-linier See bapihvac.com "Sensor Specs" 3.85Ω/°C 0.385Ω/°C 2.95Ω/°F for the JCI RTD	Enclosure Mater No Box: J-Box: Weatherproof: BAPI-Box: BAPI-Box 2: BAPI-Box 4: Weather Tight: Weather Tight:	<ul> <li>-EU, NEMA 4, IP66</li> <li>-EUO, NEMA 4, IP66, UV rated</li> <li>rial: (Part number designator in bold)</li> <li>-NB, Nylon 66, UL94H-B</li> <li>-JB, Galvanized steel, UL94H-B</li> <li>-WP, Cast Aluminum, UV rated</li> <li>-BB, Polycarbonate, UL94V-0, UV rated</li> <li>-BB2, Polycarbonate, UL94V-0, UV rated</li> <li>-BB4, Polycarbonate &amp; Nylon, UL94V-0</li> <li>-EU, ABS Plastic, UL94V-0</li> <li>-EUO, ASA (Geloy) Plastic, UL94V-0, UV rated</li> </ul>
Lead wire Wire Insulation Probe Probe Length: Mounting Duct Gasket:	22awg stranded Etched Teflon, Plenum rated 304 Stainless steel, 0.25" OD 2', 4', 8' or per order Extension tabs (ears), 3/16" holes 1/4" Closed cell foam (impervious to mold)	All BAPI-Boxes:	<ul> <li>sure): 0 to 100% RH, Non-condensing</li> <li>: -BB, BB2 &amp; BB4, -40 to 185°F (-40 to 85°C)</li> <li>-EU, -40 to 185°F (-40 to 85°C)</li> <li>-JB, -40 to 212°F (-40 to 100°C)</li> <li>-NB, -40 to 212°F (-40 to 100°C)</li> <li>-WP, -40°F to 212°F (-40° to 100°C)</li> <li>RoHS</li> <li>PT= DIN43760, IEC Pub 751-1983, JIS C1604-1989</li> </ul>